

Rectified Wall Tile Sizes



White - WHI ECOCALWHI1236P - 12"x36" Rectified Wall Tile - Plain/Flat




Beige - BEI ECOCALBEI1236P - 12"x36" Rectified Wall Tile - Plain/Flat




Grey - GRE ECOCALGRE1236P - 12"x36" Rectified Wall Tile - Plain/Flat



White - WHI ECOCALWHI12363D - 12"x36" Rectified Wall Tile - 3D



Beige - BEI ECOCALBEI12363D - 12"x36" Rectified Wall Tile - 3D



Grey - GRE ECOCALGRE12363D - 12"x36" Rectified Wall Tile - 3D





SIZING & PACKAGING

Туре	Shape	Item Code		Size		Description		Pcs / Ctn	Sf / Ctn
WallTile		ECOCAL•••1236P		12"x36"		Rectified Wall Tile - Plain/Flat		4	11.63
		ECOCAL•••12363D			12"x36"		Tile-3D	4	11.63
ANSITECHNICAL SPECIFICATIONS								Shade Variation	
	DCOF Acutest	PEI Rating ASTM# C1027	Frost Resistant ASTM# C1020	Scratch Resistance 6 MOHS	Breaking Strength ASTM# C648	Water Absorption ASTM# C373	Chemical Resistance ASTM# C650	V1	8 V4
Results	N/A	N/A	N/A	N/A	Pass (≥600 ISO)	>1.0(Ceramic)	Unaffected	V2-Slight	
APPLICATION	IS								
		Floors	Walls	Countertops	Shower Floors	Shower Walls	Pools/Spas		Minimum 3/16" Grout Joint
Residential			•			•		- 33% - Overlap should not exce	ed 33%
Commercial		•			•				
LEGEND									
Product rated for Interior & Exterior use			• Produ	ct rated for Interior u	se only † May be suitable for Exterior Floor:				

It is recommended to install deco tiles without an offset. This tile is only intended for wall applications. Conduct a dry mock layout prior to installation to ensure the direction matches on all tiles.

Merchandising materials and samples are for general reference only and representative of a product's potential characteristics. Tile is subject to variation in color/shade, size, texture, and finish. Field, mosaic and trim tile may not match exactly. Blend tiles from different boxes to achieve consistent shade distribution. Installer and end user must conduct a dry mock layout under proper lighting conditions to inspect the product. Installation constitutes product acceptance. Improper installation, use, care and maintenance voids warranty. Reference the TCNA Handbook and ANSI for installation guidance. Please visit bedrosians.com for current product information. We reserve the right to make product changes at any time without notice.



Use of a leveling system during installation is strongly recommended

 \varnothing Applications & ANSI Technical Specifications do not apply