
Bedrosians[®] Tile & Stone

Field Tile Sizes



White - W
TCRTR036W - 12"x24" Matte
TCRTR060W - 24"x24" Matte
TCRTR06120W - 24"x48" Matte
TCRTR06120WP - 24"x48" Polished



Beige - B TCRTRO36B - 12"x24" Matte TCRTRO60B - 24"x24" Matte TCRTRO6120B - 24"x48" Matte



Silver - S TCRTRO36S - 12"x24" Matte TCRTRO60S - 24"x24" Matte TCRTRO6120S - 24"x48" Matte TCRTRO6120SP - 24"x48" Polished



Nero - N TCRTRO36N - 12"x24" Matte TCRTRO60N - 24"x24" Matte TCRTRO6120N - 24"x48" Matte

2"x2" Hexagon Mosaic - Matte (12"x12" Sheet)




White - W TCRTRO221HEXW




Beige - B TCRTRO221HEXB



Silver - S TCRTRO221HEXS



Nero - N TCRTRO221HEXN






SIZING & PACKAGING

| Туре | Shape | | Item Code | Size | Description | Pcs/Ctn | Sf / Ctn |
|--------|-------|---|---------------|---------------|---|---------|----------|
| Field | | | TCRTRO36• | 12"x24" | Field Tile - Matte | 9 | 18.00 |
| | | | TCRTRO60* | 24"x24" | Field Tile - Matte | 4 | 16.00 |
| | | | TCRTRO6120• | 24"x48" | Field Tile - Matte | 2 | 16.00 |
| | | Ø | TCRTRO6120SP | 24"x48" | Field Tile - Polished (Silver & White Only) | 2 | 16.00 |
| Trim | | | TCRTROS324• | 3"x24" | Surface Bullnose - Matte | 26 | - |
| | | Ø | TCRTROS324SP | 3"x24" | Surface Bullnose - Polished (Silver & White Only) | 26 | - |
| Mosaic | | Ø | TCRTRO221HEX• | 12"x12" Sheet | 2"x2" Hexagon Mosaic - Matte | 11 | - |

ANSITECHNICAL SPECIFICATIONS

| | DCOF Acutest | PEI Rating ASTM# C1027 | Frost Resistant ASTM# C1026 | Scratch Resistance MOHS | Breaking Strength ASTM# C648 | Water Absorption ASTM# C373 | Chemical Resistance ASTM# C650 |
|---------|-----------------|------------------------------|-----------------------------------|-------------------------------|------------------------------------|-----------------------------------|--------------------------------------|
| Results | N/A | 4 | Unaffected | 7 | ≥500 lbf | ≤0.5% | Unaffected |

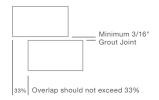


Shade Variation

V3-Moderate

APPLICATIONS

| | Floors | Walls | Countertops | Shower Floors | Shower Walls | Pools/Spas |
|------------------|--------|-------|-------------|---------------|--------------|------------|
| Residential | • | • | • | • | • | • |
| Light Commercial | • | • | • | • | • | • |
| Commercial | | • | • | | • | • |



LEGEND

- Product rated for Interior & Exterior use
- \varnothing Applications & ANSI Technical Specifications do not apply

Glazed Porcelain

Product rated for Interior use only

Rectified Edge

* Special Order only



† May be suitable for Exterior Floors



Use of a leveling system during installation is strongly recommended

Merchandising materials and samples are for general reference only and representative of a product's potential characteristics. Tile is subject to variation in color/shade, size, texture, and finish. Field, mosaic and trim tile may not match exactly. Blend tiles from different boxes to achieve consistent shade distribution. Installer and end user must conduct a dry mock layout under proper lighting conditions to inspect the product. Installation constitutes product acceptance. Improper installation, application, use, care and maintenance voids warranty. Reference the TCNA Handbook and ANSI for installation guidance. Please visit bedrosians.com for current product information. We reserve the right to make product changes at any time without notice.

